# Neighborhood Charter School Atlanta Charter Middle School

June 30, 2011

Board Meeting October 18, 2011



## NEIGHBORHOOD CHARTER SCHOOL, INC.

### STATEMENTS OF FINANCIAL POSITION

### June 30, 2011 and 2010

ASSETS					
	Jur	June 30, 2011		June 30, 2010	
Current Assets		_			
Cash	\$	727,926	\$	722,450	
Certificates of deposit		413,585 41,522		411,317 34,594	
Prepaid expenses				·	
Total Current Assets		1,183,033		1,168,361	
Property and Equipment, net		499,450		526,530	
TOTAL ASSETS	\$	1,682,483	\$	1,694,891	
LIABILITIES AND NET	ASSETS	S			
Current Liabilities					
Accounts payable and accrued expenses	\$	170,120	\$	106,119	
Payable to Atlanta Charter Middle School		15,000		-	
Current portion of capital lease obligation		45,382		36,070	
Total Current Liabilities		230,502		142,189	
Capital Lease Obligation, net of current portion		12,525		44,379	
TOTAL LIABILITIES		243,027		186,568	
Net Assets					
Unrestricted		1,411,506		1,481,373	
Temporarily restricted		27,950		26,950	
TOTAL NET ASSETS		1,439,456		1,508,323	
TOTAL LIABILITIES AND NET ASSETS	\$	1,682,483	\$	1,694,891	

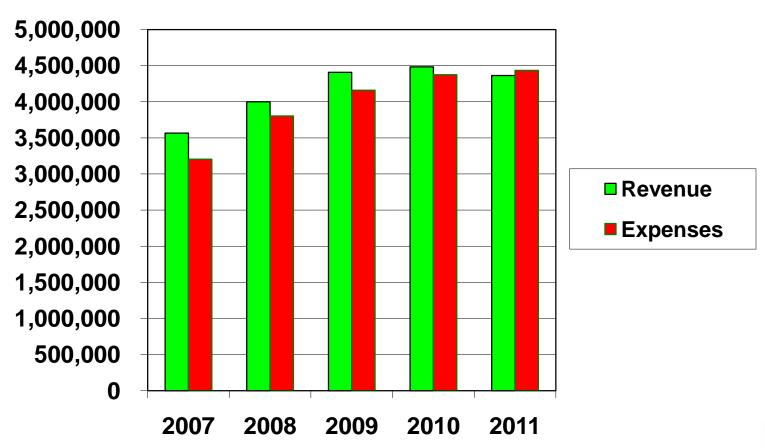
## NEIGHBORHOOD CHARTER SCHOOL, INC.

#### STATEMENTS OF ACTIVITIES

### For the Years Ended June 30, 2011 and 2010

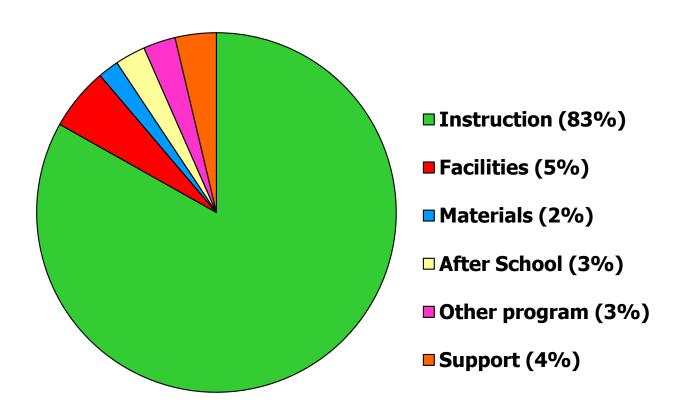
	Year Ended June 30, 2011	Year Ended June 30, 2010	
<b>Public Support and Revenue</b>			
Atlanta Public School Funding	\$ 3,741,481	\$ 3,951,674	
Contributions	162,976	149,665	
In kind contributions	2,746	4,193	
State grants	62,000	80,000	
After school program	176,355	132,281	
Other program income	209,126	151,409	
Other income	9,904	21,124	
TOTAL PUBLIC SUPPORT AND REVENUE	4,364,588	4,490,346	
Expenses			
Program services			
Instructional expenses	3,686,561	3,572,400	
Facilities expenses	250,039	239,843	
Staff development expenses	8,062	58,841	
Educational materials expenses	82,903	81,163	
After school program expenses	121,316	105,195	
Other program expenses	120,264	121,934	
Supporting expenses			
Fundraising expenses	37,199	29,659	
General and administrative expenses	127,111	165,373	
TOTAL EXPENSES	4,433,455	4,374,408	
CHANGE IN NET ASSETS	(68,867)	115,938	
Net Assets at Beginning of Year	1,508,323	1,392,385	
Net Assets at End of Year	\$ 1,439,456	\$ 1,508,323	

# Neighborhood Charter School Revenue and expenses 2007 – 2011



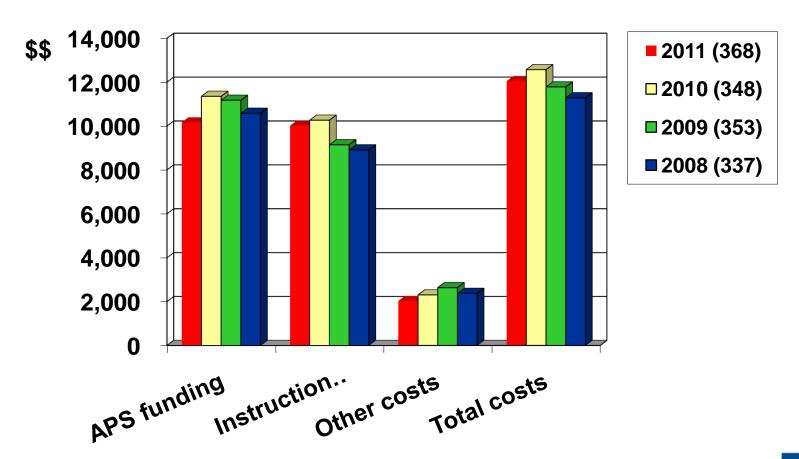


# Neighborhood Charter School 2011 Expenses





# Neighborhood Charter School Per Student Funding / Costs





# ATLANTA CHARTER MIDDLE SCHOOL, INC.

### STATEMENT OF FINANCIAL POSITION

### June 30, 2011 and 2010

ASSETS					
	Ju	June 30, 2011		June 30, 2010	
Current Assets	_		_		
Cash	\$	272,402	\$	425,022	
Accounts receivable – Title 1		21,858		-	
Receivable from Neighboorhood Charter School Other receivables		15,000 418		-	
Prepaid expenses		21,766		-	
•					
Total Current Assets		331,444		425,022	
Other Assets					
Property and equipment, net		1,616,606		1,649,097	
Restricted money market account		89,903		88,894	
Loan closing costs, net		16,432		21,910	
Total Other Assets		1,722,941		1,759,901	
TOTAL ASSETS	\$	2,054,385	\$	2,184,923	
LIABILITIES AND NET	Γ ASSET	CS .			
<b>Current Liabilities</b>					
Accounts payable and accrued expenses	\$	84,415	\$	39,266	
Current portion of capital lease obligations		5,435		8,717	
Current portion of note payable		25,402		23,829	
Total Current Liabilities		115,252		71,812	
Long Term Liabilities					
Capital lease obligations, net of current portion		4,023		2,590	
Note payable, net of current portion		1,215,484		1,239,308	
Total Long Term Liabilities		1,219,507		1,241,898	
Total Liabilities		1,334,759		1,313,710	
Net Assets – Unrestricted		719,626		871,213	
TOTAL LIABILITIES AND NET ASSETS	\$	2,054,385	\$	2,184,923	

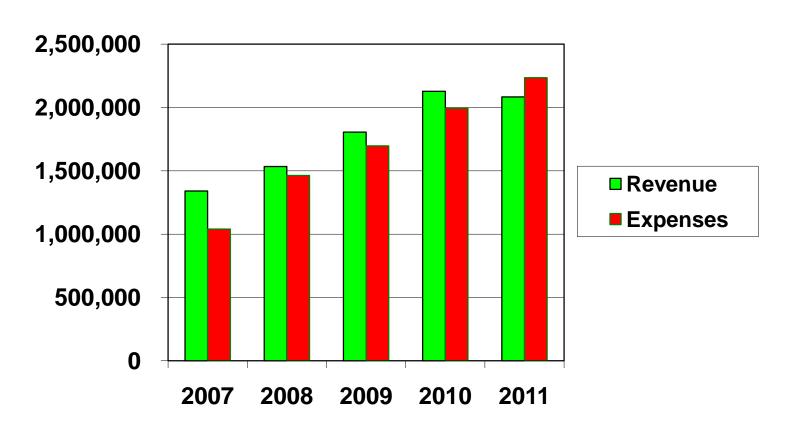
## ATLANTA CHARTER MIDDLE SCHOOL, INC.

#### STATEMENTS OF ACTIVITIES

### For the Years Ended June 30, 2011 and 2010

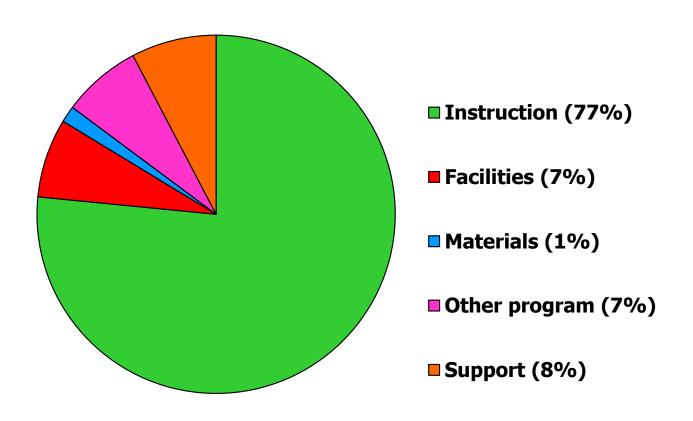
	Year Ended June 30, 2011	Year Ended June 30, 2010	
Public Support and Revenue			
Atlanta Public School funding	\$ 1,846,675	\$ 1,791,401	
Facilities grant	37,000	140,000	
Title I funding	38,179	25,183	
Contributions	39,052	36,175	
Other grants	1,000	2,092	
Student meal income	80,214	72,727	
Other program income	33,628	49,807	
Other income	7,859	10,098	
TOTAL PUBLIC SUPPORT AND REVENUE	2,083,607	2,127,483	
Expenses			
Program services			
Instructional expenses	1,711,090	1,496,490	
Facilities expenses	159,537	151,957	
Staff development expenses	40,546	31,833	
Educational materials expenses	33,317	29,219	
Other program expenses	119,055	106,995	
Supporting expenses			
Fundraising expenses	7,634	7,045	
General and administrative expenses	164,015	169,704	
TOTAL EXPENSES	2,235,194	1,993,243	
CHANGE IN NET ASSETS	(151,587)	134,240	
Net Assets at Beginning of Year	871,213	736,973	
Net Assets at End of Year	\$ 719,626	\$ 871,213	

# Atlanta Charter Middle School Revenue and expenses 2007 – 2011





# Atlanta Charter Middle School 2011 Expenses





# Atlanta Charter Middle School Per Student Funding / Costs

